### CGSI – Sasseur REIT Kuala Lumpur Non-Deal Roadshow



21 May 2024







Not for release, publication or distribution in or into the United States, Canada, Japan or the People's Republic of China.

This presentation is for information only and does not constitute or form part of an offer, invitation or solicitation of any offer to purchase or subscribe for any securities of Sasseur REIT in Singapore or any other jurisdiction nor should it or any part of it form the basis of, or be relied upon in connection with, any contract or commitment whatsoever. The value of the units in Sasseur REIT ("**Units**") and the income derived from them may fall as well as rise. Units are not obligations of, deposits in, or guaranteed by, Sasseur Asset Management Pte. Ltd. (as Manager of Sasseur REIT) (the "**Manager**"), DBS Trustee Limited, as trustee of Sasseur REIT, Sasseur Cayman Holding Limited, as sponsor of Sasseur REIT or any of their respective affiliates. An investment in the Units is subject to investment risks, including the possible loss of the principal amount invested. Investors have no right to request that the Manager redeem or purchase their Units while the Units are listed. It is intended that unitholders of Sasseur REIT may only deal in their Units through trading on Singapore Exchange Securities Trading Limited (the "**SGX-ST**"). Listing of the Units on the SGX-ST does not guarantee a liquid market for the Units. The past performance of Sasseur REIT is not necessarily indicative of the future performance of Sasseur REIT.

This presentation may contain forward-looking statements that involve risks and uncertainties. Actual future performance, outcomes and results may differ materially from those expressed in forward-looking statements as a result of a number of risks, uncertainties and assumptions. These forward-looking statements speak only as at the date of this presentation. No assurance can be given that future events will occur, that projections will be achieved, or that assumptions are correct. Representative example of these factors include (without limitation) general industry and economic conditions, interest rate trends, costs of capital and capital availability, competition from similar developments, shifts in expected levels of rental revenue, changes in operating expenses, property expenses, governmental and public policy changes and the continued availability of financing in the amounts and the terms to support future business.

Investors are cautioned not to place undue reliance on these forward-looking statements which are based on the current view of management on future events.

Unless otherwise stated, all references to currencies are in Singapore dollars and cents, as the case may be.



### Contents

About Sasseur Group



01

**Overview of Sasseur REIT** 



**Financial Performance** 



Portfolio Performance



Looking Forward



### About Sasseur Group





### Strong Sponsor – Sasseur Group

Founded by Chairman Xu Rongcan, Vito

#### Introduction to Sasseur Group

- Founded in 1989, Sasseur Group is one of the leading premium outlet groups in China that focuses on the operation of retail outlet
- Sasseur Group manages 17 outlets (including 4 owned by Sasseur REIT) in China, with another 1 upcoming outlet
- Leveraging on the founder's passion for art and culture in its design, offering a unique lifestyle experience for Sasseur outlets' customers

#### Founder and Chairman: Xu Rongcan, Vito



- Vito Xu is founder and chairman of Sasseur Group with a wealth of experience in the fashion industry
- In 1992, he entered the clothing industry and created his own women's fashion wear line -[砂之船] "SASSEUR"
- Recipient of numerous prestigious awards including "Asia's Top Entrepreneur 2019" by Fortune Times

### **Co-founder of Sasseur Outlet: Yang Xue**



- Spouse of Vito Xu and brand architect for Sasseur Group, Yang Xue plays a key role in the strategic development of the Group
- For her contributions and influence as a role model and style icon, she was named "Most Stylish Figure of 2019" and "2022 China Lifestyle Industry Person of the Year" by Yaok Institute



# **Strong Sponsor – Sasseur Group** 30 years' experience focusing on outlet operations in China





### **Strong Sponsor – Sasseur Group**

Excellence in outlet operations



### Main Outlet Players in China

Outlet operators	Operator category	Number of outlets
Sasseur Group 砂之船集团	Local Private Outlet Specialist	17
Wangfujing SCITECH 王府井赛特	Real Estate Company	16
Shanshan 杉杉	Conglomerate	16
Beijing Capital Grand 首创	Real Estate Company	15
Bailian 百联	SOE Retail Group	9
RDM	International Outlet Specialist	7

Source: Company websites, China Daily, 北京商报, 证券时报, 13 May 2024.

- Leveraging the shift of consumer preferences towards highquality and lower-cost products
- Authenticity 10X penalty / reward for selling by merchants / reporting by customers, of counterfeit goods ensure no counterfeit goods at outlets
- Building customer loyalty through VIP memberships



 Diversifying into online sales channels with "YEAH! Outlets WeChat Mini-Program"



### Strong Sponsor – Sasseur Group

Sasseur REIT leveraging full Sponsor support

Leading Private Outlet Specialist with ~30 years' Experience Focusing on Outlet Operations in China

17 managed outlets



**RMB4.7b**; ▲4.2% YoY total outlet sales<sup>1</sup> for 1Q 2024



Close to 5,000 international and local brands



~ **13.0m** VIP members

**57.96%** stake in Sasseur REIT<sup>2</sup>

- Manages 17 Outlets
- 2 owned by Sponsor
- **11** owned by third-party owners
- 4 owned by Sasseur REIT







Right of First Refusal (ROFR) assets for Sasseur REIT

Owns 2 Outlets





External borrowings for asset: <20% of asset value<sup>2</sup>



Sasseur (Guiyang) Outlet
 Nil external borrowings for asset<sup>2</sup>


1. For 16 outlets, excluding Shijiazhuang Outlet which was opened in Sep 2023 and including the 4 outlets owned by Sasseur REIT.

2. As at 31 Mar 2024.

## **Sasseur Group's Expanding Asset-light Business Model** Managing 17 outlets with plans to further expand into first-tier cities



**17** operating outlets<sup>1</sup> in **15** Chinese cities,



2023年度 田中心保养运算官理会5

砂之影育及苦理 集团有限公司

Awarded "2023 Excellent Operation and Management Enterprise" accolade at the 19<sup>th</sup> China Commercial Real Estate Industry **Development Forum** 

1. Including the 4 outlets owned by Sasseur REIT.

2. Tentative opening date.

EIT

# **Sasseur Group's Unique "Super Outlet" Business Model** Positioning the outlets as a lifestyle destination for the whole family







Sasseur (Chongging Bishan) Outlet Strawberry farm (漫香草莓公园) A "pick-your-own strawberries" activity which is popular with families



#### **Examples of Lifestyle Experiential Spaces**



Sasseur (Hefei) Outlet Matata Animal Kingdom (马塔塔动物王国) The first indoor zoo in Anhui Province which spans two levels over a total area of 2,276 square metres



Sasseur (Kunming) Outlet Vito Driving School for children (维拓乐园) Targeted at young children to let them learn driving and abide by traffic rules

### **Overview of Sasseur REIT**

REIT

And And adapt and Ann adapt and Ann and

MICHAEL KOR

M

Sasseur (Chongqing Liangjiang) Outlet

-

# Chongqing Bishan 🚈 Chongging Liangjiang

1. As at 29 Mar 2024, extracted from SREITs & Property Trusts Chartbook - Apr 2024.

2. Based on units in issue and to be issued of 1,248,975,494 as at 31 Mar 2024.

3. Valuations in 2023 were based on independent valuations as at 31 Dec 2023 by Jones Lang LaSalle Corporate Appraisal & Advisory Ltd.

### **Sasseur REIT: First Outlet REIT Listed in Asia**

Exposure to China's fast-growing outlet mall sector

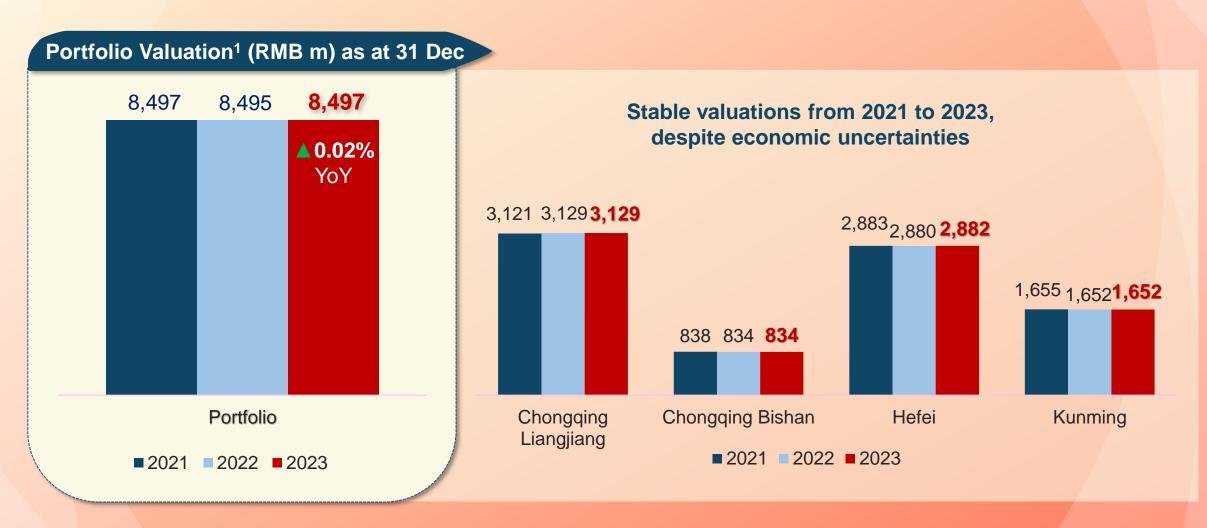
**Stock & Portfolio Information** As at 28 Mar 2024

Stock code	CRPU (SGX)
Date listed	28 March 2018
Total units in issue	1,245,669,885
Unit price	S\$0.685
Distribution yield <sup>1</sup>	9.3%
Net asset value per unit <sup>2</sup>	S\$0.84
Market capitalisation <sup>1</sup>	S\$841m
Portfolio valuation <sup>3</sup>	RMB 8.5b



### Stable Property Valuations as at 31 Dec 2023

Driven by 4 outlets' steady operational performances and strong fundamentals of properties

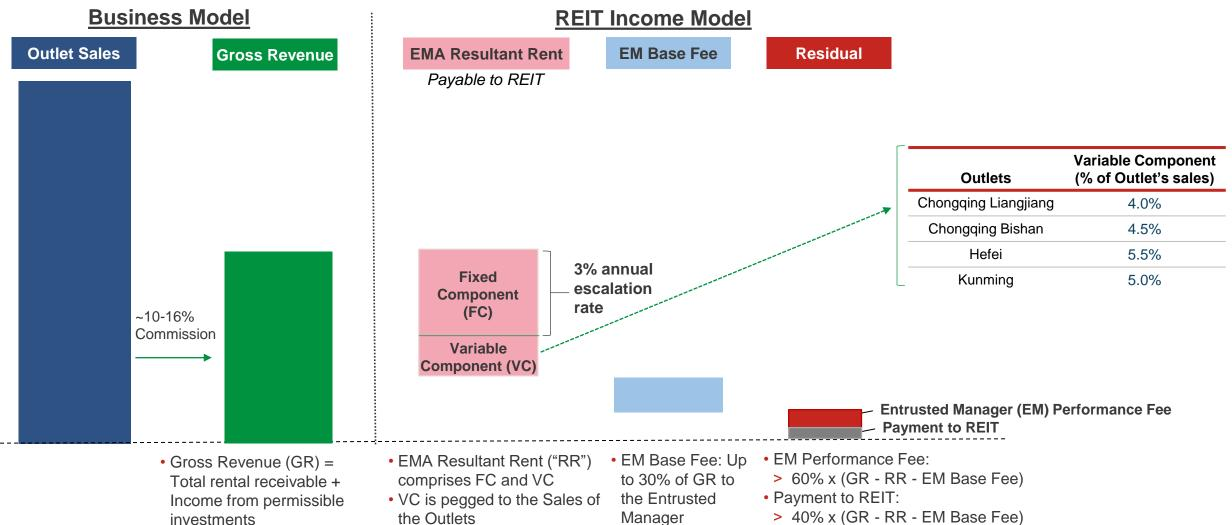


1. Valuations in 2023 were based on independent valuations as at 31 Dec 2023 by Jones Lang LaSalle Corporate Appraisal & Advisory Ltd.

2. Hefei outlet's valuation is only reflective of Sasseur REIT's ownership stake in the outlet, which is approximately 81% of total gross floor area.

### **Entrusted Management Agreement (EMA) Model**



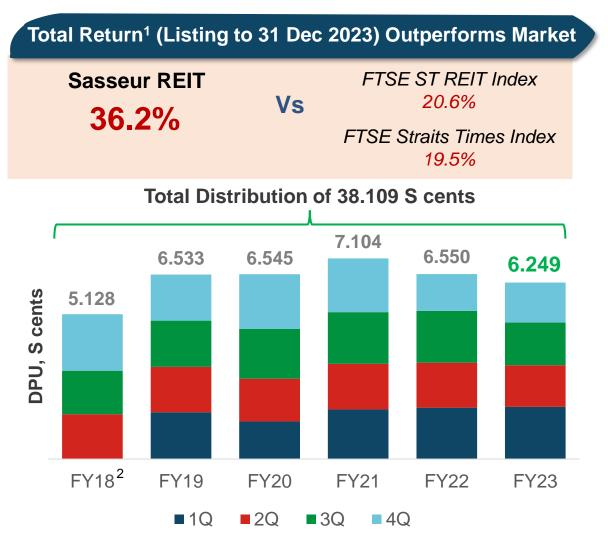


#### Aligning the interests of the Entrusted Manager, REIT Manager and Unitholders

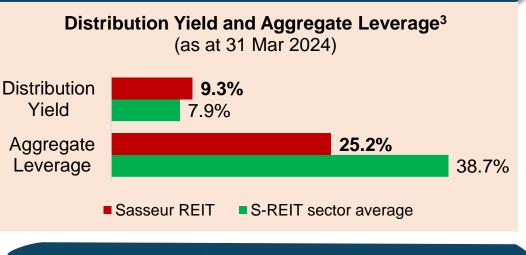
### **Attractive Total Return and Distribution Yield**

Resilient and defensive amidst economic uncertainties





### Best Risk-adjusted Return versus Sector Average



#### **Business Excellence**

The Edge Singapore Centurion Club Awards 2023

- ★ Overall Sector Winner
- Highest Weighted Return on Equity Over Three Years

in REITs sector

- 1. Source: Bloomberg.
- 2. From 28 Mar 2018 to 31 Dec 2018.

3. SGX Research, "Chartbook: SREITs & Property Trusts", Apr 2024.

### **FY2023 Sustainability Highlights**

Integrating sustainability into our business



#### INDUSTRY RECOGNITION

Singapore Governance and Transparency Index (SGTI)

Ranked 17th out of 43 REITs and Business Trusts in SGTI 2023

Up from 19th place in 2022; Sasseur REIT's score of 91.2 is:

- An improvement from 88.0 in 2022
- Highest achieved score since 2019 when the REIT was first included in the SGTI rankings

#### ENVIRONMENTAL PERFORMANCE

Scope 1 & 2 Emissions

5.0% reduction from FY2022

Expanded Scope 3 Emissions

Included new tenant emission categories and landlord Scope 3 emissions

**Energy Consumption** 

**10.9%** reduction from FY2022 (for landlord-controlled areas)

#### WATER MANAGEMENT

Water Consumption

**13.9%** reduction from FY2022 (for landlord-controlled areas)

#### **New Initiatives**

- Adjusted water supply pressure to meet the normal water consumption requirement of the Outlets
- 2. Increased frequency of maintenance checks to avoid water leaks

#### GOVERNANCE PERFORMANCE

# \_.ZERO



Zero incidents of non-compliance with relevant laws and regulations resulting in fines or nonmonetary sanctions



Zero incidents of corruption



Zero instances of counterfeit reports



Zero incidents of identified leaks, thefts, or losses of data

More details can be found in Sasseur REIT's Annual Report 2023: https://investor.sasseurreit.com/ar.html

**Expanding Social Media Outreach** Going beyond traditional media communications to inform and educate stakeholders



### Social media outreach efforts

Active LinkedIn page; Number of followers grew 21.8% YoY



in

More than 100 videos on Sasseur outlets and Sasseur Group uploaded on YouTube



#### First S-REIT to launch a Telegram channel





Launched in Jan 2024, the new Telegram channel enhances Sasseur REIT's visibility and awareness through broadcast of latest developments to a larger audience

### Hermes Creative Awards 2023 & 2024



**Gold Winner Annual Report category** Sasseur REIT FY2023 Annual Report



**Platinum Winner Annual Report category** Sasseur REIT FY2022 Annual Report



Recognised for our efforts in shareholder communications



**IR Magazine Awards –** South East Asia 2023 Won the "Best innovation in shareholder communications" award

# Financial Performance DATE: 2024.3.9/2024.3.10 PM:15:00 0.8 THERMOS. Sasseur (Kunming) Outlet

# **FY2023 EMA Rental Income (RMB) Higher YoY** FY2023 DPU lower YoY mainly due to unfavourable forex and higher finance costs



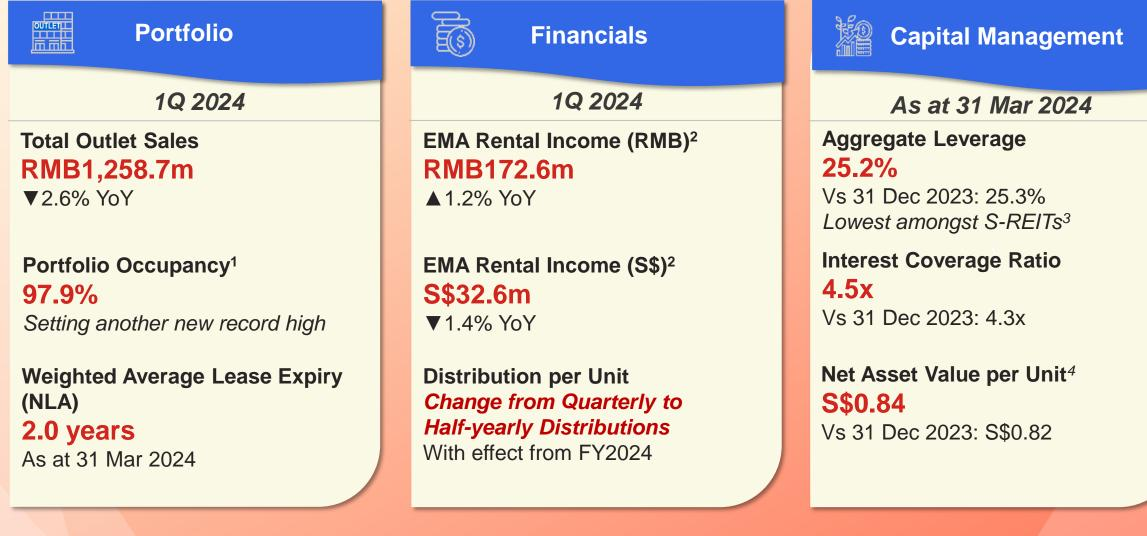
	FY2023	FY2022	Variance %	
Outlet sales (RMB m)	4,663.7	3,534.8	▲31.9	
EMA rental income (RMB m) <sup>1</sup>	658.5	594.7	<b>▲</b> 10.7	Due to a lower sales base in
- Fixed component (RMB m)	447.5	434.5	▲3.0	FY2022 during the pandemic period in China
- Variable component (RMB m)	211.0	160.2	▲31.7	period in China
EMA rental income (S\$ m) <sup>1,2</sup>	124.9	121.3	▲3.0	Mainly due to depreciation of
Distributable income to Unitholders (S\$ m)	83.4	88.5	▼5.8	RMB against S\$ by 7% YoY
Amount retained (S\$ m)	(6.0)	(8.2)	▲26.9	
DPU (S cents)	6.249	6.550	▼4.6	

1. Excludes straight-line accounting adjustments.

2. Average S\$:RMB rate of 1:5.2715 for FY2023 and 1:4.9020 for FY2022.

### 1Q 2024 Outlet Sales Above 1Q 2019 Pre-COVID Sales by 4.4%

Hefei Outlet achieves record 1Q sales since listing



- 1. Occupancy is calculated based on the average of the last day's occupancy of each month in the quarter.
- 2. Excluding straight-line accounting adjustments; more details on the Entrusted Management Agreement (EMA) model in the Appendix.
- 3. SGX Research, "Chartbook: SREITs & Property Trusts", Apr 2024.
- 4. Based on units in issue and to be issued of 1,248,975,494 and 1,245,669,885 as at 31 Mar 2024 and 31 Dec 2023 respectively.

#### 2. Average S\$:RMB rate of 1:5.2948 for 1Q 2024 and 1:5.1605 for 1Q 2023.

### 1Q 2024 EMA Rental Income (RMB) Higher YoY

Supported by higher fixed component of EMA rental income

- 1Q 2024 EMA rental income (RMB) ▲ 1.2% YoY, attributed to mainly
  - > Annual ▲ 3% YoY for fixed component income
  - > Variable component income ▼2.2% YoY due to higher sales base in 1Q 2023 arising from pent-up demand in retail spending, post re-opening of economy
- 1Q 2024 EMA rental income (S\$) ▼ 1.4% YoY, mainly due to depreciation of RMB against S\$ by 2.5% YoY

	1Q 2024	1Q 2023	Variance %
Outlet sales (RMB m)	1,258.7	1,292.6	▼2.6
EMA rental income (RMB m) <sup>1</sup>	172.6	170.6	<b>▲</b> 1.2
- Fixed component (RMB m)	115.2	111.9	▲3.0
- Variable component (RMB m)	57.4	58.7	▼2.2
EMA rental income (S\$ m) <sup>1,2</sup>	32.6	33.1	▼1.4

### With effect from FY2024:

### Change from quarterly to half-yearly distributions

- Rationale
  - Cost savings from compliance costs and administrative resources required for quarterly distributions

### Payment of management fees in part Units and part cash

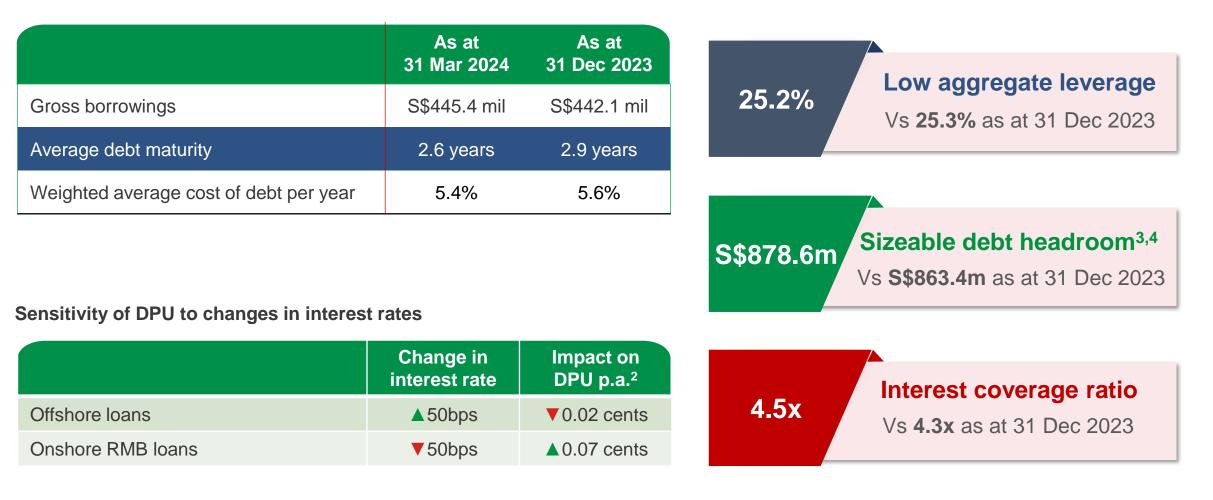
- Manager's management fees:
  - > Base fee: 80% in Units and 20% in cash
  - > Performance fee: 100% in cash



### **Prudent Capital Management**

Lowest aggregate leverage amongst S-REITs<sup>1</sup>; considerable debt headroom





1. SGX Research, "Chartbook: SREITs & Property Trusts", Apr 2024.

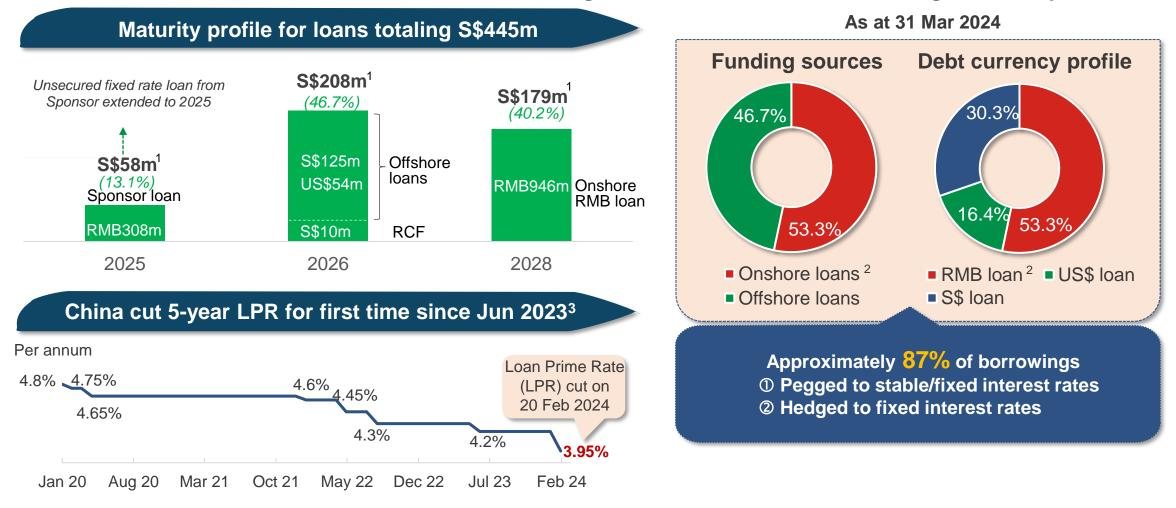
2. Based on units in issue of 1,245,669,885 as at 31 Mar 2024.

3. Debt headroom is computed based on total assets and assumes a corresponding increase in total assets with new debts raised.

4. Based on MAS' prescribed leverage limit of 50.0%.

### **Diversified Debt Profile**

Higher proportion of RMB-denominated loans provides natural forex hedge and benefits from LPR cut; unencumbered Kunming Outlet enhances financing flexibility



<sup>1.</sup> Closing S\$:RMB and US\$:S\$ rates of 5.2762 and 1.3447 as at 31 Mar 2024 respectively.

2. Includes S\$58 million Sponsor loan.

3. Sources: tradingeconomics.com; CNBC, "China boosts property funding with first cut in key loan rate since June", 19 Feb 2024.





Sasseur (Chongqing Liangjiang) Outlet

P

百福贺岁 有龙则灵

75

事

米

龙

莱

### 1Q 2024 Outlet Sales Exceed Pre-COVID 1Q 2019 Sales



Hefei Outlet records highest 1Q sales since listing

Outlet sales (RMB m)	Contribution <sup>1</sup> %	1Q 2024	1Q 2023	YoY Variance %	4Q 2023	QoQ Variance %
Chongqing Liangjiang	51.7%	650.7	681.2	-4.5%	701.7	-7.3%
Chongqing Bishan	8.6%	108.1	116.2	-7.0%	113.7	-4.9%
Hefei	23.5%	295.7	287.4	+2.9%	306.9	-3.7%
Kunming	16.2%	204.2	207.8	-1.8%	172.8	+18.1%
Portfolio	100.0%	1,258.7	1,292.6	-2.6%	1,295.1	-2.8%

Portfolio sales: 1Q 2024 vs 1Q 2019 1,258.7 1,206.1 +4.4% 1Q 1Q 2019 2024 • Portfolio sales ▼2.6% YoY due to

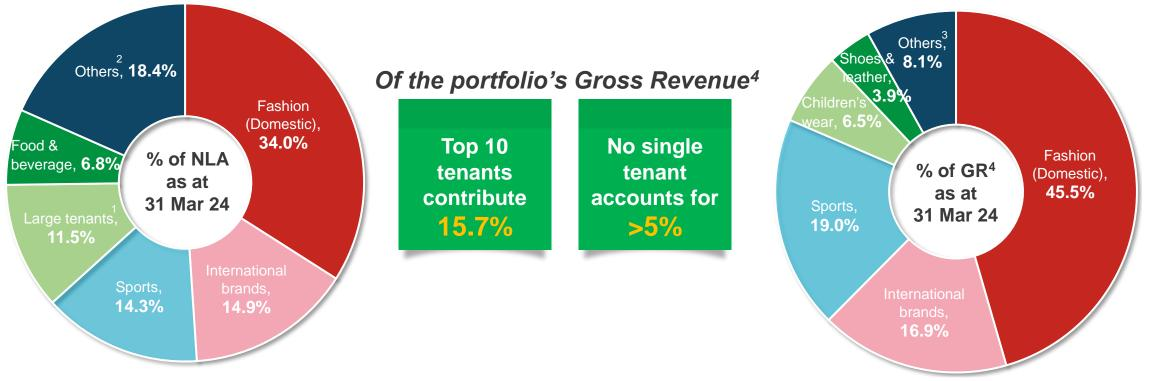
- > Higher sales base in 1Q 2023 arising from pent-up demand in retail spending, post reopening of economy
- Hefei Outlet's highest 1Q sales since listing was boosted by newly curated tenants and tenant mix adjustments

- Portfolio sales ▼2.8% QoQ due to retail seasonality
  - Sales performance for 4Q typically better than 1Q, with largerscale events like Red Festival and year-end promotions
  - > Winter merchandise sold in 4Q 2023 were mostly high-value items, compared to Spring merchandise sold in 1Q 2024
- Kunming Outlet's higher QoQ sales was primarily due to tactical move to stock up higher inventories of Spring and Summer apparel, in response to warmer winter conditions in 1Q 2024

#### 26

### **Diversified Trade Mix**

Approximately 16% of portfolio's gross revenue contributed by top 10 tenants



#### Retail trends: 1Q 2024 vs 4Q 2023

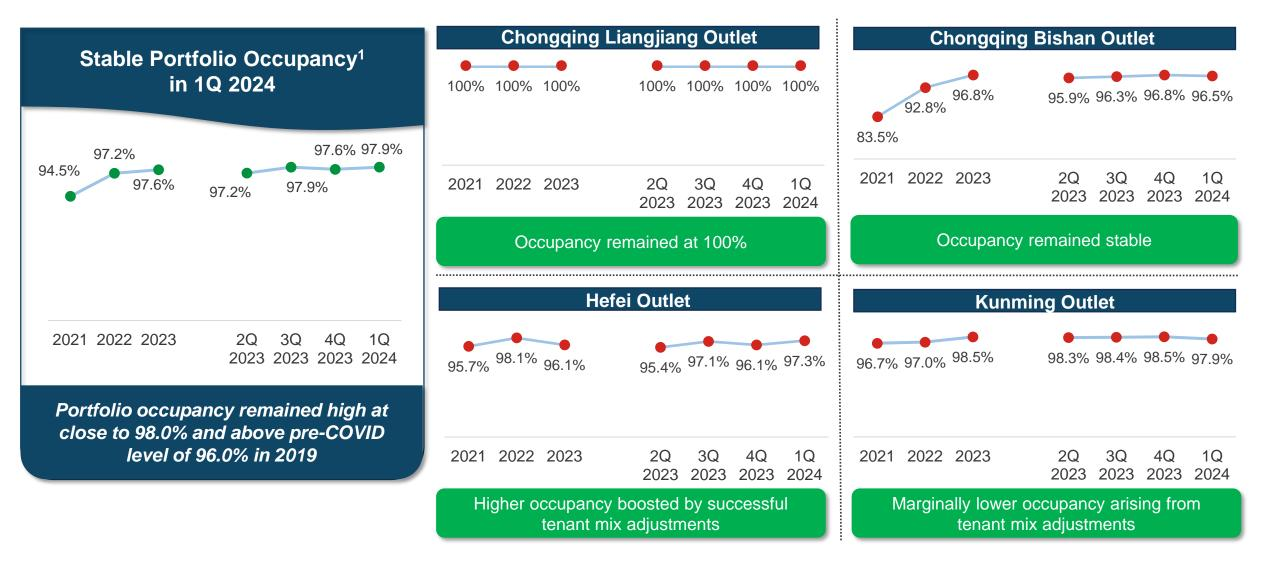
- Trade mix for 1Q 2024 versus 4Q 2023 remains stable
  - Slight increase in the contribution of Fashion (Domestic) brands to portfolio's gross revenue as consumers shift towards quality local fashion brands which offer relatively better value-for-money
- 1. 'Large tenants' are tenants with a fixed rent component, occupying bigger spaces such as cinemas, hotels and gyms.
- 2. 'Others' comprises Kids-centric centres, Children's wear, Shoes & leather, Accessories, Lifestyle and Ad-hoc; 'Ad-hoc' refers to temporary leases.
- 3. 'Others' comprises Food & beverage, Accessories, Large tenants, Kids-centric centres, Lifestyle and Ad-hoc; 'Ad-hoc' refers to temporary leases.
- 4. GR refers to Gross Revenue which is calculated based on average monthly gross revenue for the period Jan-Mar 2024.



### **Portfolio Occupancy Level Remains High**

Proactive leasing strategies & efforts continue to drive high occupancy levels



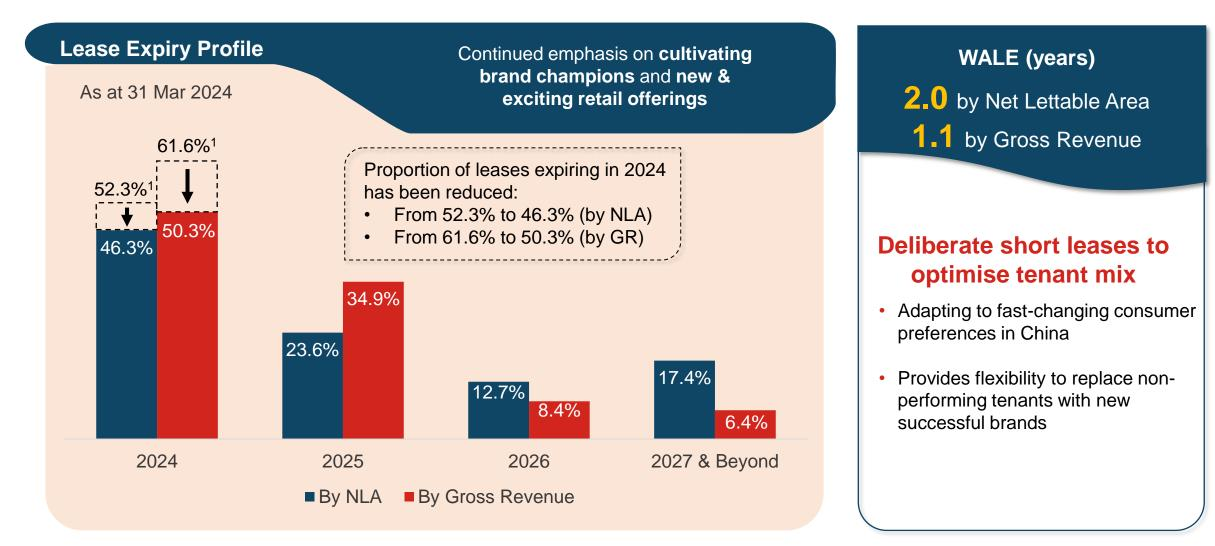


1. Occupancy is calculated based on the average of the last day's occupancy of each month for each quarter; for the financial years of 2021, 2022 and 2023, occupancy is calculated based on average of the last day's occupancy of each month in the fourth quarter of the year.

### Weighted Average Lease Expiry (WALE)

Proactive efforts currently underway to renew leases expiring in 2024

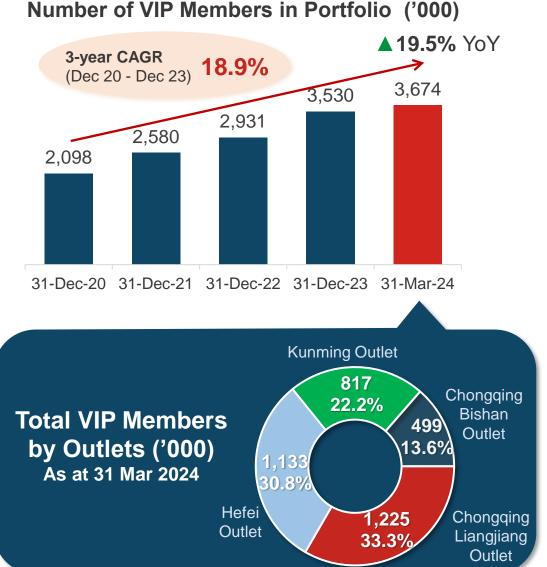




### **Rising VIP Member Base**

VIP members contributed >60% to portfolio's 1Q 2024 outlet sales







Traditional handicraft arts workshop by Coach, in celebration of Chinese New Year for top-tier VIP members at Chongqing Liangjiang Outlet



DIY pearl harvesting workshop by Habitat Coffee for VIP members at Hefei Outlet



Scan to watch Sasseur outlet's exclusive events and benefits for VIP members



Exclusive VIP benefits

### **Attracting Shoppers With Fun-Filled Events in 1Q 2024**

Entertaining programmes coupled with outlet-wide discounts to boost sales





#### **Chinese New Year**

**Buzzing crowds** at all outlets with fun activities for adults and children





### **Spring Carnival**

### **Lively line-up** of performances and fringe activities till late to

usher in the Spring season







Women's Day

### **Runway shows**

to promote women's fashion brands, in celebration of Women's Day on 8 Mar



## **Exciting New Brands & Upgrades in 1Q 2024** Variety of new trendy offerings at Sasseur REIT's outlets





New Catar Bakery Store at Kunming Outlet







Lifestyle Brands



Upgraded Beverly Hills Polo Club Store at **Chongqing Liangjiang Outlet** 



Upgraded GXG Store at **Chongqing Bishan Outlet** 



#### Food & Beverage Brands





### **China Pledges More Support for Economy** Long-term growth intact; consumer spending remains a key driver for economic growth



### 1Q 2024 GDP 5.3% YoY<sup>1</sup>, above market expectations

- Retail sales of consumer goods ▲4.7% YoY<sup>2</sup>
- Urban unemployment rate: 5.2%, lower than 5.5% a year ago<sup>2</sup>;
   ~3 million new urban jobs created
- Stable consumption expansion with a surge in consumer spending during Spring Festival holidays<sup>3</sup>

### Government pledges more support for economy, in light of headwinds<sup>4</sup>

- More upcoming measures to expand domestic consumption
- Exploring monetary and fiscal policies, including cuts in interest rates and bank reserve requirement ratios
- Politburo meeting to be held in Jul 2024; may see further rollout of growth-supportive measures<sup>5</sup>
- President Xi stressed importance of economic development of China's western region in recent visit to Chongqing<sup>6</sup>

#### 1. Global Times, "China's GDP expands by impressive 5.3% in Q1, well above market expectations", 16 Apr 2024.

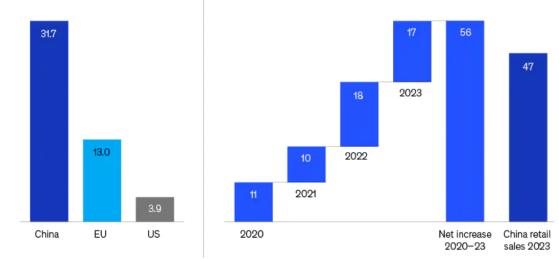
- 2. National Bureau of Statistics of China, "National economy made a good start in the first quarter", 16 Apr 2024.
- 3. Global Times, "Retail sales jump 4.7% year-on-year in Q1, showing a stable consumption expansion mood", 16 Apr 2024.
- 4. Reuters, "China to step up support for economy, flexibly use policy tools, Politburo says", 30 Apr 2024.
- 5. UOB KayHian, "Apr 24 PMI Second month of expansion", 2 May 2024.
- 6. Global Times, "Xi calls on Chongqing to promote high-quality development", 24 Apr 2024.

#### Catalysts for long-term consumption growth in China

- Disposable income per capita of urban households ▲ 5.3% YoY<sup>2</sup>
- · Record bank savings waiting to be released
  - New savings accumulated by Chinese consumers in 2020-23 exceeds amount of retail sales generated during 2023 by RMB9 trillion

Household savings rate, 2023, %

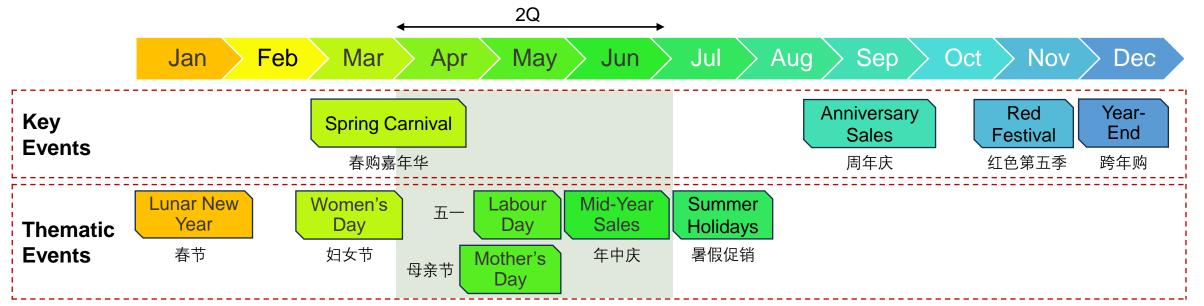
Household savings 2020-23 vs retail sales 2023, trillion RMB



Source: McKinsey & Company, 8 Apr 2024

### Activities in 2Q 2024 to Boost Sales

Exciting programmes organised to draw shoppers and encourage spending



#### Huge turnout of shoppers at recent Labour Day holiday promotional events





Kunming Outlet



**Chongqing Bishan Outlet** 



#### **Chongqing Liangjiang Outlet**



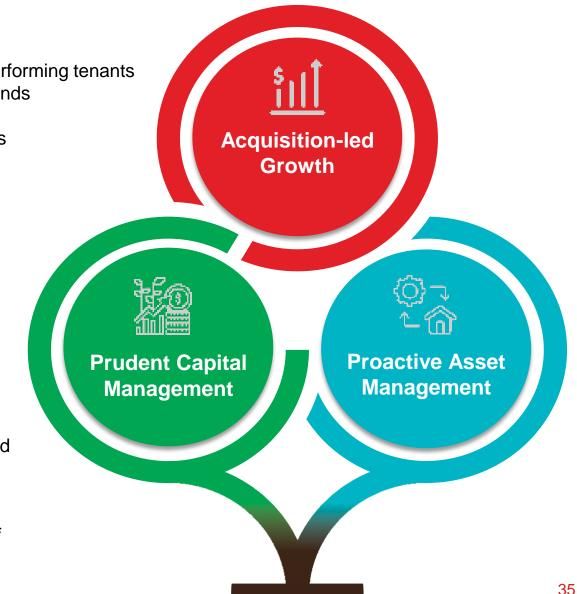


ÉIT SASSEUR

### **Key Management Focus for 2024**

Delivering sustainable returns





#### Proactive Asset Management

- Sharpen tenant mix and forge stronger relationships with top-performing tenants
- Bring in more popular brands by analysing consumer market trends
- Enhance digitalisation outreach to capture sales and mindshare
- Drive VIP member recruitment and enhance loyalty programmes
- Curate trend-setting and engaging thematic events
- Enhance asset values through AEIs

### **Prudent Capital Management**

- Continue to fortify balance sheet and maintain prudent level of aggregate leverage
- Enlarge base of lending relationships
- Evaluating new sources of funding such as medium-term note programme and sustainability-linked loans

### Acquisition-led Growth

- Seek to expand portfolio under conducive market conditions and increase exposure to Hefei Outlet progressively
- Target cities in China with large population base and attractive growth potential
- Acquisition priority: Xi'an and Guiyang Outlets; granted Right of First Refusal (ROFR) from Sponsor









For enquiries, please contact: Ms Jeanette Pang, Investor Relations

ir@sasseurreit.com

**(**65) 6360 0290

0 Sasseur Asset Management Pte. Ltd. 7 Temasek Boulevard, #06-05, Suntec Tower One, Singapore 038987











### **Chongqing Liangjiang Outlet – Property Details**

As at 31 Mar 2024, unless otherwise stated

Commencement Year of Operations	2008		% of GR <sup>3</sup> as at 31 N	lar 24
GFA (sqm) <sup>1</sup>	73,373		Fashion (Domestic)	44.8%
NLA (sqm) <sup>1</sup>	50,885		International brands	19.5%
Expiry year of land use right	2047	Trade mix	Sports	19.3%
Occupancy Rate (%) <sup>2</sup>	100%		Children's wear	8.1%
Number of Tenants	381		<ul> <li>Shoes &amp; leather</li> <li>Others<sup>4</sup></li> </ul>	3.9% 4.4%
Top Brands/Tenants (by gross revenue)	NIKE, Adidas, FILA, +39 space		• Others	7.770
Valuation (RMB mil, 31 Dec 23)	3,129	Chongqing	Chong	
% of Portfolio Valuation	36.8%	Liangjiang Outlet's WeChat		ang Outlet's ty Videos

1. Figures are rounded to the nearest whole numbers.

2. Occupancy is calculated based on average of the last day's occupancy of each month in the first quarter of 2024.

3. GR refers to Gross Revenue which is calculated based on average monthly gross revenue for the period Jan-Mar 2024.

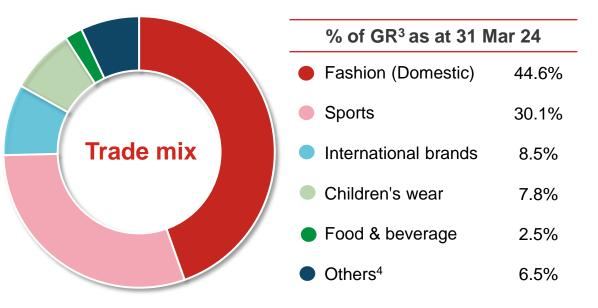
4. 'Others' comprises Accessories, Food & beverage, Large tenants, Lifestyle, Kids-centric centres and Ad-hoc; 'Ad-hoc' refers to temporary leases.



### **Chongqing Bishan Outlet – Property Details**

As at 31 Mar 2024, unless otherwise stated

Commencement Year of Operations	2014
GFA (sqm) <sup>1</sup>	68,791
NLA (sqm) <sup>1</sup>	44,706
Expiry year of land use right	2051
Occupancy Rate (%) <sup>2</sup>	96.5%
Number of Tenants	171
Top Brands/Tenants (by gross revenue)	NIKE, +39 space, POLO SPORT, ANTA
Valuation (RMB mil, 31 Dec 23)	834
% of Portfolio Valuation	9.8%





1. Figures are rounded to the nearest whole numbers.

2. Occupancy is calculated based on average of the last day's occupancy of each month in the first quarter of 2024.

3. GR refers to Gross Revenue which is calculated based on average monthly gross revenue for the period Jan-Mar 2024.

4. 'Others' comprises Accessories, Shoes & leather, Kids-centric centres, Large tenants, Lifestyle and Ad-hoc; 'Ad-hoc' refers to temporary leases.

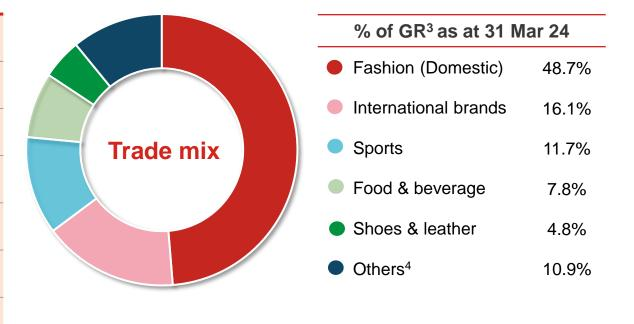
### Hefei Outlet – Property Details



Hefei outlet's data is only reflective of Sasseur REIT's ownership stake in the outlet, which is approximately 81% of total gross floor area.

As 31 Mar 2024, unless otherwise stated

Commencement Year of Operations	2016
GFA (sqm) <sup>1</sup>	147,316
NLA (sqm) <sup>1</sup>	144,583
Expiry year of land use right	2053
Occupancy Rate (%) <sup>2</sup>	97.3%
Number of Tenants	364
Top Brands/Tenants (by gross revenue)	NIKE, Saint Angelo, BOSIDENG
Valuation (RMB mil, 31 Dec 23)	2,882
% of Portfolio Valuation	33.9%







Hefei Outlet's Property Videos

1. Figures are rounded to the nearest whole numbers.

2. Occupancy is calculated based on average of the last day's occupancy of each month in the first quarter of 2024.

3. GR refers to Gross Revenue which is calculated based on average monthly gross revenue for the period Jan-Mar 2024.

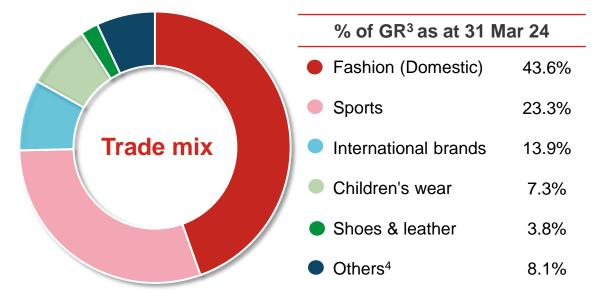
4. 'Others' comprises Accessories, Kids-centric centres, Children's wear, Lifestyle, Large tenants and Ad-hoc; 'Ad-hoc' refers to temporary leases.

### **Kunming Outlet – Property Details**



As at 31 Mar 2024, unless otherwise stated

Commencement Year of Operations	2016
GFA (sqm) <sup>1</sup>	88,257
NLA (sqm) <sup>1</sup>	70,067
Expiry year of land use right	2054
Occupancy Rate (%) <sup>2</sup>	97.9%
Number of Tenants	223
Top Brands/Tenants (by gross revenue)	FILA, Li-Ning, ANTA, POLO SPORT
Valuation (RMB mil, 31 Dec 23)	1,652
% of Portfolio Valuation	19.4%







1. Figures are rounded to the nearest whole numbers.

2. Occupancy is calculated based on average of the last day's occupancy of each month in the first quarter of 2024.

3. GR refers to Gross Revenue which is calculated based on average monthly gross revenue for the period Jan-Mar 2024.

4. 'Others' comprises Food & beverage, Large tenants, Accessories, Lifestyle, Kids-centric centres and Ad-hoc; 'Ad-hoc' refers to temporary leases.

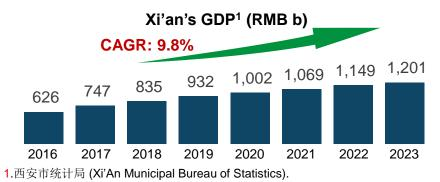
### **Pipeline Assets from Sponsor – Xi'an Outlet**

Large-scale outlet with good long-term growth potential; REIT has right of first refusal





Opening Date	Sep 2017
GFA (sqm)	141,708
Car Park Lots	1,330
Xi'an's Population	~13 million





#### Source: Baidu Map Sasseur Xi'an Outlets Economic Zone Financial Business Zone Ki'an City Centre Mage: Google Maps



#### **Good Accessibility**

- Located in Chanba District, the only national ecological district in Xi'an
- Directly connected to Metro Line 3
- ~20 kilometers away from Xi'an city centre

#### **One-stop Shopping Destination**

One of the largest outlet malls in the north-west region which carries approximately 500<sup>2</sup> brands including UME cinema, Super Children's Centre, Super Farm and a fitness centre

#### **Industry Recognition**

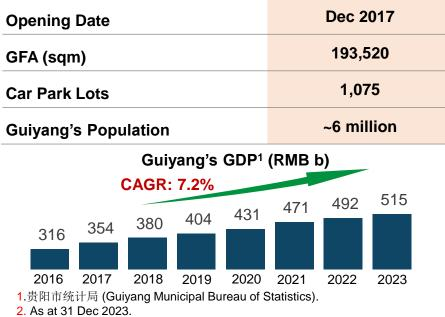
 Awarded "Mall China's 2022 Star List – New Media Marketing Star List" for its innovative use of new media platforms

### **Pipeline Assets from Sponsor – Guiyang Outlet**

Large-scale outlet with good long-term growth potential; REIT has right of first refusal











#### **Good Accessibility**

- Located at Shuanglong Airport Economic Zone, a core business area
- Easily accessible, a 10-minute drive from the downtown centre

#### **Shopping Destination**

 Houses approximately 390<sup>2</sup> brands and offers an array of amenities including a cinema, restaurants and other lifestyle and entertainment facilities